

Hose Reels Extended Volume Extra (EVX)





Air & Water **Anti-freeze** Oil Diesel Evacuation

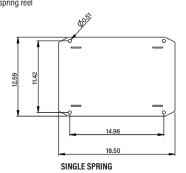
The Extended Volume, EVX Series hose reels are designed for high volume

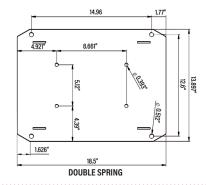
heavy-duty applications where large hose diameters are required for increased flow. The EVX reels will accommodate up to 50' of 1" ID hose or 100' of 1/2" ID hose. Perfect for heavy-duty fleet, construction, mining and industrial applications.

All EVX series reels include hose, hose stop and a 2.5' connecting hose.

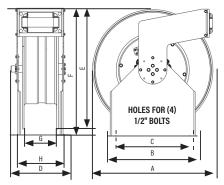
MODELS AVAILABLE	DESCRIPTION	REPLACEMENT HOSE				
Air & Water Low Pressure 300 psi (21 bar) for delivery of air, water and anti-freeze						
2310-034	Bare reel, 50' x 1" ID hose or 75' x 1/2" ID hose	-				
2310-035**	Bare reel, 75' x 3/4" ID hose or 100' x 1/2" ID hose	-				
2310-036**	75' x 1/2" ID hose	8141-075				
2310-037**	100' x 1/2" ID hose	8141-100 8161-075				
2310-038**	75' x 3/4" ID hose					
2310-039	50' x 1" ID hose	8181-050				
Oil Medium Press	ure 1,525 psi (105 bar) & 2,320 (160 bar) for d	elivery of lubricants				
2310-035**	Bare reel, 75' x 3/4" ID hose or 100' x 1/2" ID hose	-				
2310-045**	50' x 1" ID hose 1,500 psi	8281-050 8264-075				
2310-041**	75' x 3/4" ID hose 1,525 psi					
2310-040**	100' x 1/2" ID hose 2,320 psi	8250-100				
Diesel & Evacuation Low	Pressure 50 psi (3 bar) for delivery of diesel fu	el and used oil evacuation*				
2310-034	Bare reel, 50' x 1" ID hose or 75' x 1/2" ID hose	-				
2310-043	50' x 1" ID hose Diesel	8481-050				
2310-042	50' x 1" ID hose Evacuation	8181-050				

* Verify that system design supports the use of an evacuation reel.
** Double spring reel





TECHNICAL DATA Low & Medium Pressure Reels				
Fluid inlet port	1" NPT(F) swivel			
Fluid outlet port	1" NPT(F) swivel			
	1/2" NPT(M) for 1/2" ID Hoses			
Hose outlet thread	3/4" NPT(M) for 3/4" ID Hoses			
	1" NPT(M) for 1" ID Hoses			
Wetted Materials	Nickel plated steel and Buna-N			
Service Bulletin	SB 2029			



SINGLE SPRING DIMENSIONS INCHES							
Α	В	С	D	E	F	G	Н
25"	18.5"	15"	12.6"	25"	26.5"	7"	11.4"

DOUBLE SPRING DIMENSIONS INCHES								
	Α	В	С	D	E	F	G	Н
	25"	18.5"	15"	13.9"	25"	26.5"	8.5"	12.6"